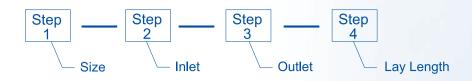


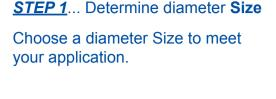
ORDERING MADE AS EASY AS 1, 2, 3...



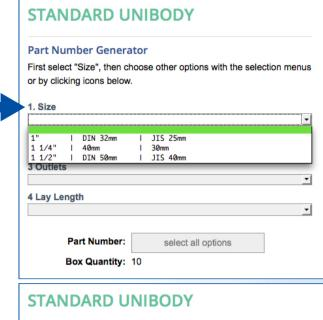
1

3

4

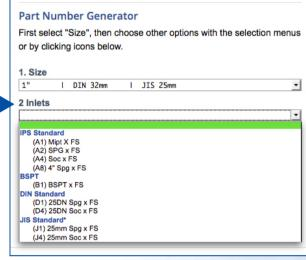






<u>STEP 2</u>... Determine **Inlet** Style From the right hand side of the opt

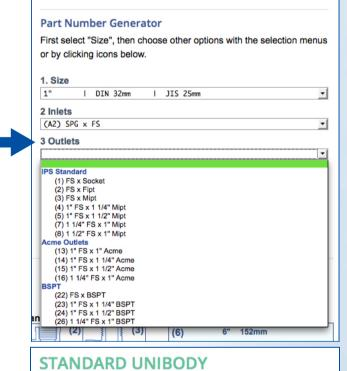
From the right hand side of the options menu labeled "Inlets", choose the appropriate inlet style required for your application.



STANDARD UNIBODY

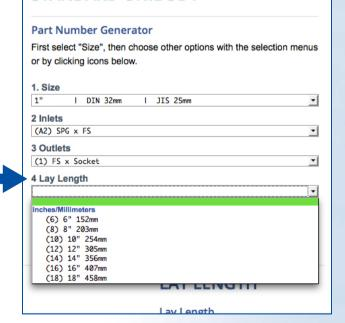
STEP 3... Determine **Outlet** Style

From the right hand side of the options menu labeled "Outlets", choose the appropriate outlet style required for your application.



STEP 4... Determine Lay Length

From the right hand side of the options menu labeled "Lay Length", choose the lay length for your application.



You will then be shown a part number to order with.

COMPONENT ABBREVIATIONS

Abbreviation	Definition
Fipt	Female Iron Pipe Thread
Mipt	Male Iron Pipe Thread
FS	Female Swing
MS	Male Swing
Soc.	Socket
Spg.	Spigot
BSPT	British Standard Pipe Thread (Tapered Thread)
Q.C.	Quick Coupler

FOR ADDITIONAL ASSISTANCE,
PLEASE CALL OUR
KNOWLEDGEABLE AND
COURTEOUS SWING JOINT
PROFESSIONALS AT
1-800-854-2323